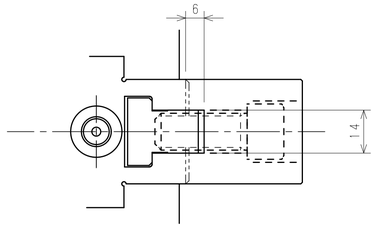

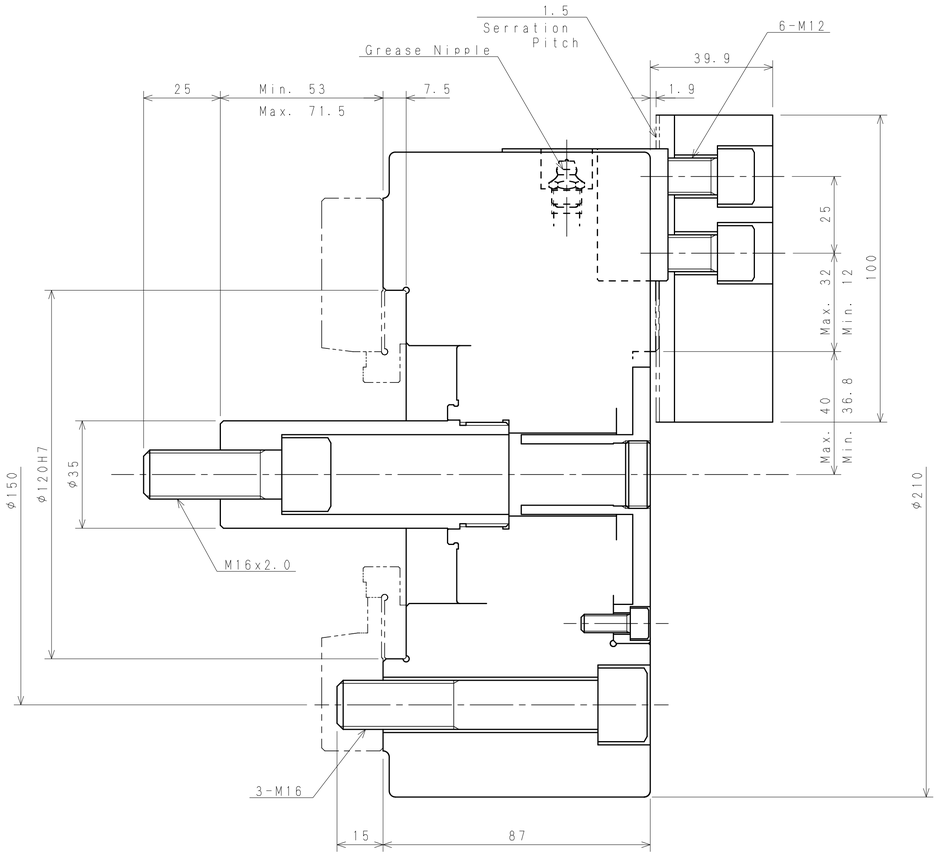

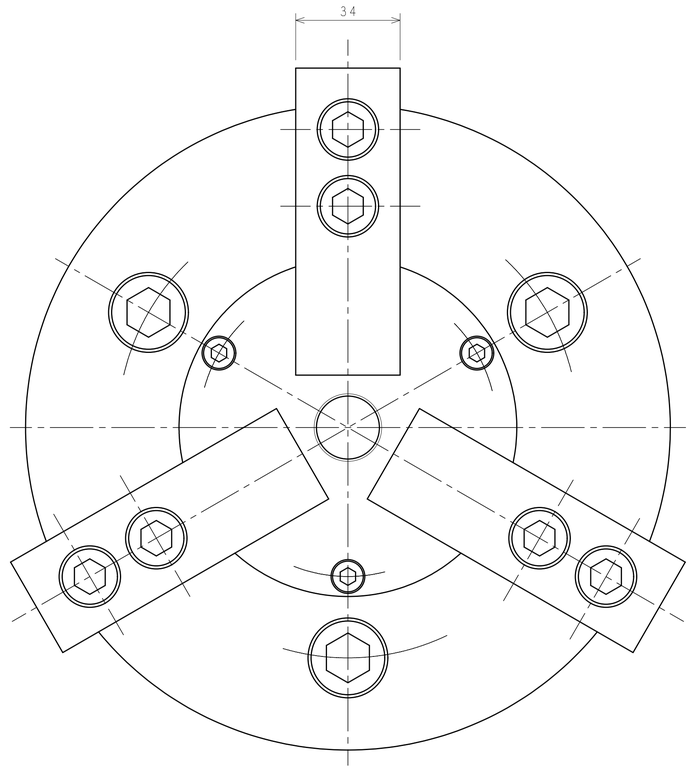

SPECIFICATIONS		DESCRIPTION		REMARKS
Model	FUJI8	1. BODY	1set	1. Adaptor for A-type spindle nose is available as option.
Jaw Stroke(Dia.)	6.4 mm	2. RAW JAW	1set	2. Uniti-Jaw floation type is available as option.
Plunger Stroke	18.5 mm			
Chucking Range(Max.)	210 mm			
Chucking Range(Min.)	19 mm			
Max. Input	13.6 kN			
Max. Static Gripping Force	40.7 kN			
Max. Speed	4.000 min^{-1}			
GD^2	0.51 $kgf \cdot m^2$			
Net Weight	23 kg			

MACHINING TOLERANCE (mm)	DIMENSIONS:X	LENGTH TOLERANCE	I.D./O.D. TOLERANCE	DIMENSIONS:X	LENGTH TOLERANCE	I.D./O.D. TOLERANCE	HOLE PITCH THREAD HOLE DIVERGENCE FROM TARGET POINT UP TO 0.6mm DISPLACEMENT TOLERANCE FROM DRILLING CENTER WITHIN 0.15mm PER 50mm.
	0.5≤X≤3	±0.1	±0.05	30<X≤120	±0.3	±0.15	
	3<X≤6	±0.2	±0.1	120<X≤315	±0.5	±0.2	
	6<X≤30	±0.2	±0.1	315<X≤1200	±0.8	±0.3	

FUJI MACHINE MFG.CO.,LTD. 富士機械製造株式会社 A1	NOTE 3RD ANGLE PROJECTION S5			HEAT TREATMENT		MODEL FUJI8
				MATERIAL		DRAWING No.
						PART NAME
	APPROVED	CHECKED	DESIGNER	QUANTITY	SCALE 1:1	TITLE Power Chuck
					DATE	USER